DA-250D/250DH Dual-Channel Digital Power Amplifiers



DESCRIPTION

The TOA DA-250D and DA-250DH dual-channel power amplifiers offer a wider choice of power ratings, advanced Class D amplification circuitry, and a highly efficient AC mains to output power ratio, for the complete technological superiority it takes to support long-term installation applications. These energy-efficient, space-saving amplifiers are designed to combine high levels of performance and efficiency, and are well-suited to ensure sound reinforcement reliability in a wide range of venue types. The DA-250D is ideal for dual-zone applications such as presentation and press-conference rooms, restaurants and similar-sized locations. The DA-250DH is well-suited to such locations as exhibition halls, sports facilities, multipurpose halls and houses of worship.

FEATURES

High efficiency

Extremely high amplification efficiency of 80-90%, resulting in reduction in power consumption by more than 60% compared with Class-AB amplifiers.

Highly durable

Stands up to extended hours of operation. The DA amplifier has undergone a large number of rigorous tests to prove its durability. In addition, TOA has been conducting a "non-stop driving test" of the DA Series.



The DA amplifier has a comprehensive protection circuitry for protection against excessive current flow due to overload, short circuit, unusual DC voltage output, and power amplifier heat sink temperature rise (over 100°C), temperature rise inside the unit (over 80°).

Amplifier with lightweight design

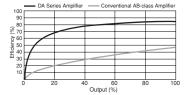
Installation has become much easier thanks to the lightweight design.

Compact design

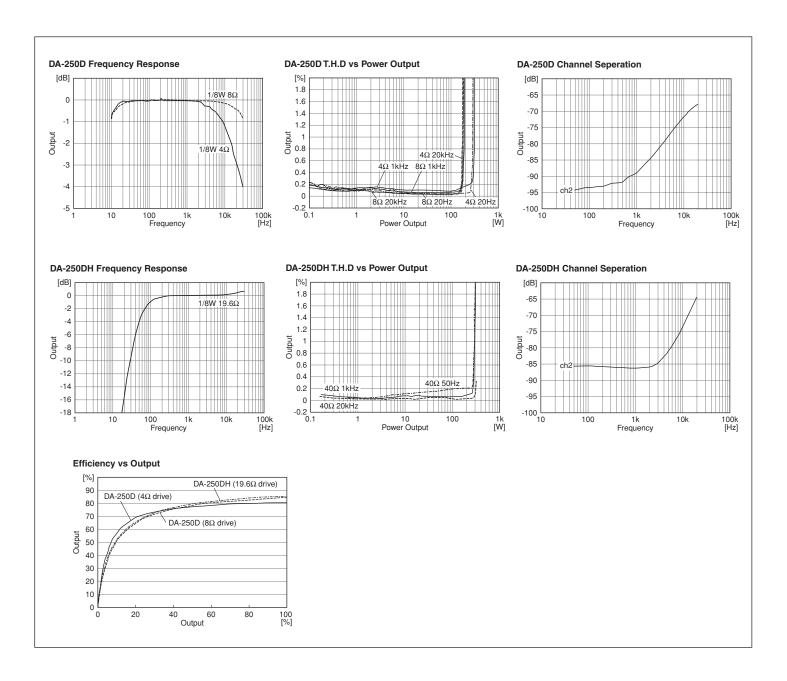
The DA-250 Series is 1-unit size, and they can be efficiently mounted on a rack, so they require only a small installation space. Because the amplifiers do not generate much heat, 5 units can be stacked together in a rack.

• Independent power supply

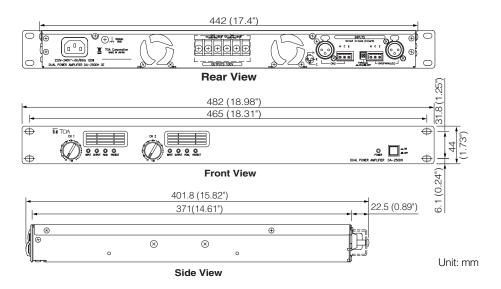
Each of the channels has its own power supply. If the power supply of Channel 1 should fail, this won't affect the operation of Channel 2. It is also possible to use the either channel as a spare amplifier.







APPEARANCE AND DIMENSIONAL DIAGRAM



ARCHITECTURAL AND ENGINEERING SPECIFICATIONS

DA-250D SPECIFICATIONS

The dual-channel power amplifier shall use class-D circuit topology and shall be configurable to two channel operation. Power output in wochannel mode with all channels driven shall be: 250W per channel into 4 ohms and 170W per channel into 8 ohms. Each pair of channels shall be bridgeable to produce 500 W. Total harmonic distortion (THD) shall be less than 0.1% @ 1 kHz, 0.3 % (20 to 20,000 Hz). The frequency response shall be 20 to 20,000 Hz (±1 dB). The signal to noise ratio shall be 100 dB (A-weighted). The crosstalk shall be 70 dB (A-weighted). The input impedance shall be 10k ohms for each input into an electronically balanced input circuit. Rear panel switches shall allow selection of bridged operation for 1-2 channels. A rear channel input mode switch shall allow the selection of input 1 to all mode, whereby the signal from input 1 is simultaneously fed to other channel. Each input shall feature a 3 pin phoenix block and XLR connector. Rear panel output connector shall be a heavy-gauge M4 screw-terminal barrier strip suitable for use with spade lugs or up to #12 AWG bare wires. The front panel attenuators shall be recessed to prevent accidental level changes and may be removed and replaced by included security covers once levels have been properly set. The front panel shall have two sets of four LED indicators to indicate the following conditions: signal presence at input (greater than -20 dB), signal presence at output (greater than 1 W @ 8 ohms load), peak clipping and protection circuit activation. The front panel shall also have two removable air filters that may be removed for cleaning without removing the amplifier from the rack.

Built-in protection circuitry shall monitor voltage and current levels to minimize potential damage from overloads, and disable output during shorts, DC offset, or excessive operating temperature at power amp heat sink over 212°F (100°C), or excessive operating temperature inside the unit over 176°F (80°C) via a relay for each channel. The relay shall also delay amplifier connection to the load during turn-on for about 2 seconds, so as to prevent any occurrence of noise at turn-on. Power consumption shall be 120 W (based on UL/CSA standards) and 650 W (rated output 4 ohms x 2 channels), and 420 W (rated output at 8 ohms x 2 channels). The amplifier shall use only one standard rack-spaces or 1.75" (44.5 mm) and its dimensions shall be 18.98" (W) x 1.73" (H) x 15.82" (D) (482 x 44 x 401.8 mm). Front panel finish shall be black anodized aluminum and case finish shall be sheet steel. Weight shall be 11.02 lb (5 kg). The amplifier shall be a TOA model DA-250D.

DA-250DH SPECIFICATIONS

The dual-channel power amplifier shall use class-D circuit topology and shall be configurable to two channel operation. Power output in two-channel mode with all channels driven shall be: 250W per channel into 19.6 ohms (70V). A pair of channels shall be bridgeable to produce 500W into 39.2 ohms (140V). Total harmonic distortion (THD) shall be less than 0.1% @ 1 kHz, 0.3 % (20 to 20,000 Hz) HPF OFF, and 0.3 % (100 to 20,000 Hz) HPF ON. The frequency response shall be 50 to 20,000 Hz (+3 dB, +1 dB) HPF ON. The frequency response shall be 20 to 20,000 Hz (±1 dB) HPF OFF. The signal to noise ratio shall be 100 dB (A-weighted).

The crosstalk shall be 70 dB (A-weighted). The input impedance shall be 10k ohms for each input into an electronically balanced input circuit. Rearpanel switch shall allow selection of bridged operation. The amplifier shall operate in 2-channel mode when the switch is deselected.

A rear-panel input mode switch shall allow the selection of input 1 to all mode, whereby the signal from input 1 is simultaneously fed to the other channel. Each input shall feature a 3 pin phoenix block and XLR connector. Rear panel output connector shall be a heavy-gauge M4 screw-terminal barrier strip suitable for use with spade lugs or up to #12 AWG bare wires.

The front panel attenuators shall be recessed to prevent accidental level changes and may be removed and replaced by included security covers once levels have been properly set. A dip switch on the rear of the unit shall allow independent on/off selection of a 50 Hz (-6 dB/Oct) high-pass filter (HPF) cut-off for protection against excessive low frequency loading and saturation of speaker transformers.

The front panel shall have two sets of four LED indicators to indicate the following conditions: signal presence at input (greater than -20 dB), signal presence at output (greater than 1 W @ 19.6 ohms load), peak clipping, and protection circuit activation. The front panel shall also have two removable air filters that may be removed for cleaning without removing the amplifier from the rack.

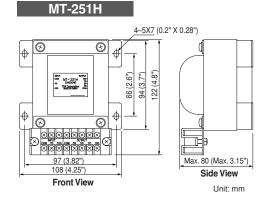
Built-in protection circuitry shall monitor voltage and current levels to minimize potential damage from overloads and disable output during shorts, DC offset or excessive operating temperatur at power supply heat sink over 212°F (100°C) or excessive operating temperature inside the unit over 176°F (80°C) via a relay for each channel. The relay shall also delay amplifier connection to the load during turn-on for about 2 seconds, so as to prevent any occurrence of noise at turn-on. Power consumption shall be 120 W (based on UL/CSA standards) and 580W (rated output 19.6 ohms x 2 channels).

The amplifier shall use only one standard rack-space or 1.75" (44.5m) and its dimensions shall be 18.98" (W) x 1.73" (H) x 15.82" (D) (482 x 44 x 401.8 mm). Front panel finish shall be black anodized aluminum and case finish shall be sheet steel. Weight shall be 11.02 lb (5 kg).

The amplifier shall be a TOA model DA-250DH.

The optimal 1:1 line isolation transformer shall be TOA model MT-251H.

OPTION



Matching Transformer

Designed for use with the DA-250DH Dual-Channel Power Amplifier (option), the MT-251H electrically isolates the high-impedance speaker lines from the amplifier.

• Capacity: 0W – 250W • Primary Side: 100V line, 70V line

• Secondary Side: 100V line, 70V line, 50V line, 35V line • Frequency Response: 30 – 18,000Hz (+0dB, –3dB)

• Connection Terminal: M3 screw terminal, distance between barriers: 6.6mm (0.26")

• Dimensions: 108 (W) \times 80 (H) \times 122 (D)mm (4.25" \times 3.15" \times 4.80")

• Weight: 2.4kg (5.29 lb)

SPECIFICATIONS

Model	DA-250D	DA-250DH
Power Source		s, 50/60Hz
Number of Channels	2	
Total Output All Channel Driven	500W (1kHz, 4Ω) 340W (1kHz, 8Ω)	500W (1kHz, 19.6Ω: 70V line)
Output Voltage per Channel	31.6V (1kHz, 4Ω) 36.9V (1kHz, 8Ω)	70V (1kHz, 19.6Ω: 70V line)
Output Current per Channel	7.9A (1kHz, 4Ω) 4.6A (1kHz, 8Ω)	3.6A (1kHz, 19.6Ω: 70V line)
Power Output 8 ohms per channel 4 ohms per channel 16 ohms bridged 8 ohms bridged Hi-Z: 70V per channel Hi-Z: 140V bridged, per channel	170W 250W 340W 500W	
Power Consumption* Idle power consumption	28W, 0.5A	35W, 0.7A
Rated power consumption 1kHz 8 ohms 4 ohms 70 Volts	420W, 5.9A 650W, 8.7A	
1/8 Power Pink noise*1 8 ohms 4 ohms 70 Volts	102W, 1.7A 132W, 2.3A —	
1/3 Power Pink noise*2 8 ohms 4 ohms 70 Volts	197W, 3.1A 308W, 4.4A —	
1/8 Power 1kHz 8 ohms 4 ohms 70 Volts	84W, 1.4A 112W, 1.8A —	
1/3 Power 1kHz 8 ohms 4 ohms 70 Volts	160W, 2.5A 222W, 3.4A —	
Frequency Response	20Hz - 20kHz (±1dB)	HPF ON: 50Hz – 20kHz (–3dB, +1dB) HPF OFF: 20Hz – 20kHz (±1dB)
THD	0.1 % (1kHz) 0.3% (20Hz – 20kHz)	HPF ON: 0.1% (1kHz) 0.3% (100Hz – 20kHz) HPF OFF: 0.1% (1kHz) 0.3% (20Hz – 20kHz)
S/N Ratio (A weighted)	100dB	
Crosstalk at 10kHz (A weighted)	70dB	
DC Offset*	±5mV	
Voltage Gain*	29.5dB	35.1dB
Damping Factor*	100 (1kHz, 8Ω)	220 (1kHz, 19.6Ω: 70V line)
Inputs Input impedance Input sensitivity Input clipping	10k Ω (unbalanced), 20k Ω (balanced) +4dB (1.23V) 14V (25.1dBu)	
Protection Circuit Amplifier section Power supply section	DC output, overheat protection, load shorting, overload current, maximum output Overheat protection, AC rush current	
Operating Temperature	−10°C to +40°C (14°F to 104°F)	
Operating Humidity	Under 90% RH (no condensation)	
Dimensions	482 (W) × 44 (H) × 401.8 (D)mm (18.98" x 1.73" x 15.82") (EIA Standard 19-inch rack mount width)	
Weight	5kg (11.02 lb)	
Finish	Panel: Aluminum, alumite process, black Case: Plated steel sheet	
Accessories	Euro style terminal block connector (3-pin) \times 2, Tamper-proof cap \times 2	
Option	_	Matching transformer: MT-251H

0dB=0.775Vrms



^{*} Typical data

* Typical data

* 1/8 power with pink noise represents typical program with occasional clipping.

* 2/3 power with pink noise represents severe program with heavy clipping.